

São Paulo Overview

Sérgio Costa Director





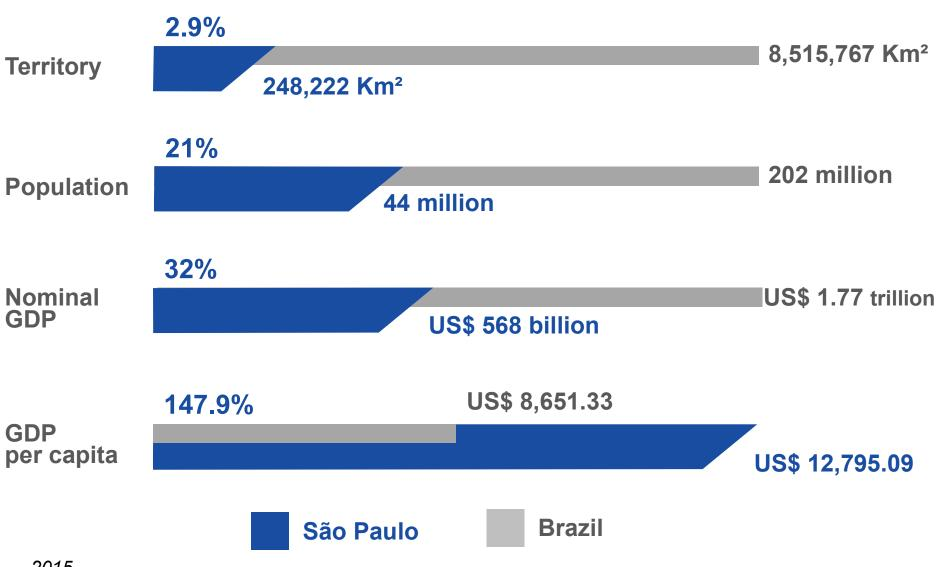
State of São Paulo

- 32% of Brazil's GDP (US\$ 568 billion)
- 44 million inhabitants (12 million in the capital city São Paulo)
- 645 municipalities
 (5 Metropolitan Regions)
- World's number one producer of:
 - sugar
 - sugarcane ethanol
 - orange juice
- 3rd largest aircraft producer in the world (Embraer)



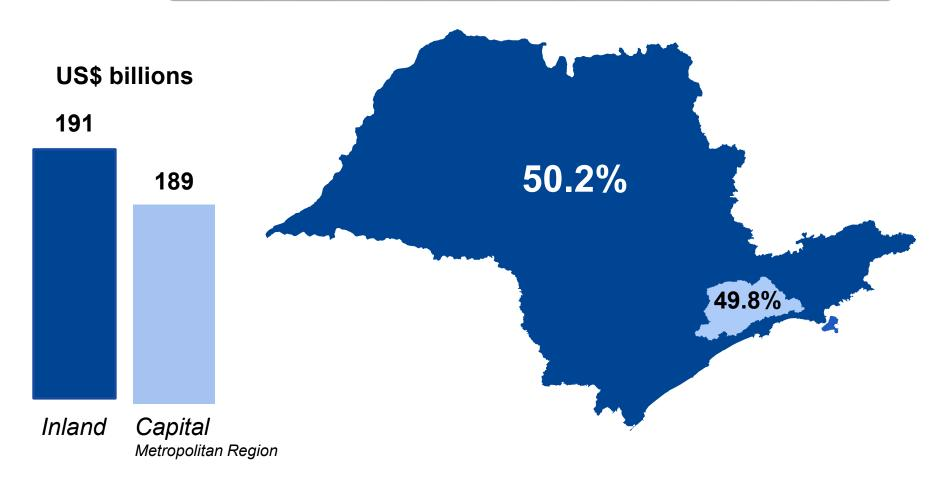


Brazil and São Paulo Comparison





São Paulo Consumer Market Map



The largest Brazilian consumer market US\$ 390 billion

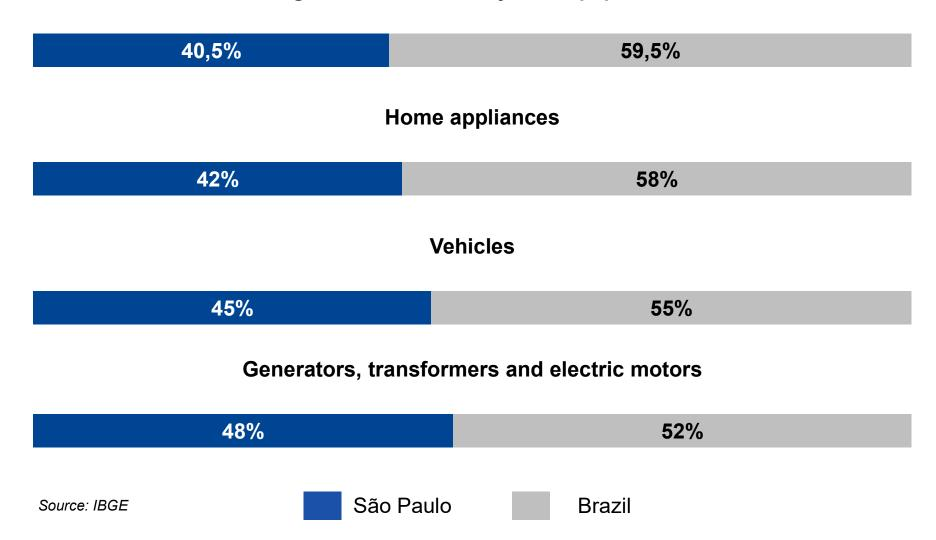
Source: IPC marketing 2015



São Paulo's share of the Brazilian output

Selected Sectors

Agricultural machinery and equipment

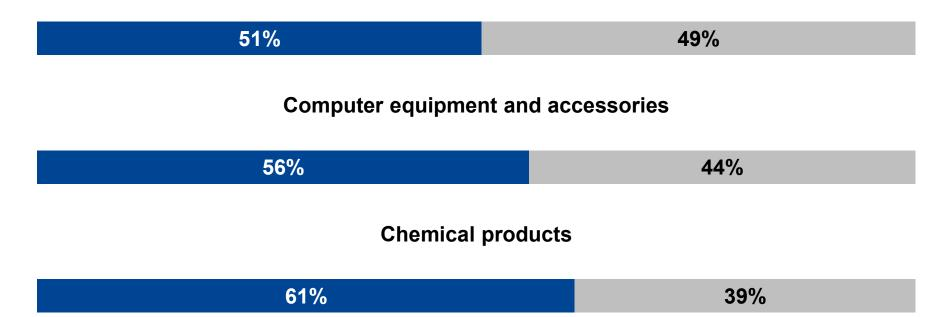




São Paulo's share of the Brazilian output

Selected Sectors

Plastic material products

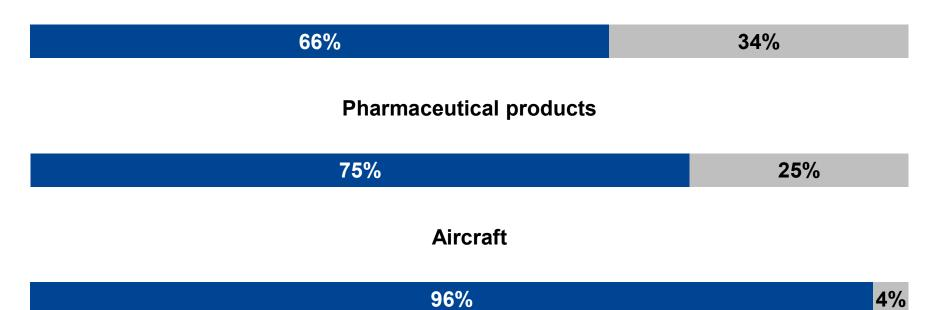




São Paulo's share of the Brazilian output

Selected Sectors

Cosmetics and personal hygiene

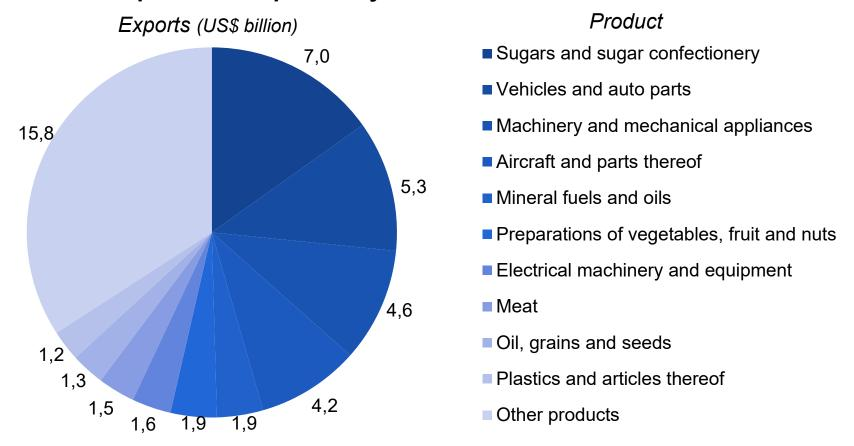


Source: IBGE São Paulo Brazil



São Paulo's exports profile

Main products exported by the State of São Paulo - 2016



Total of **US\$ 46.2 billion** in exports

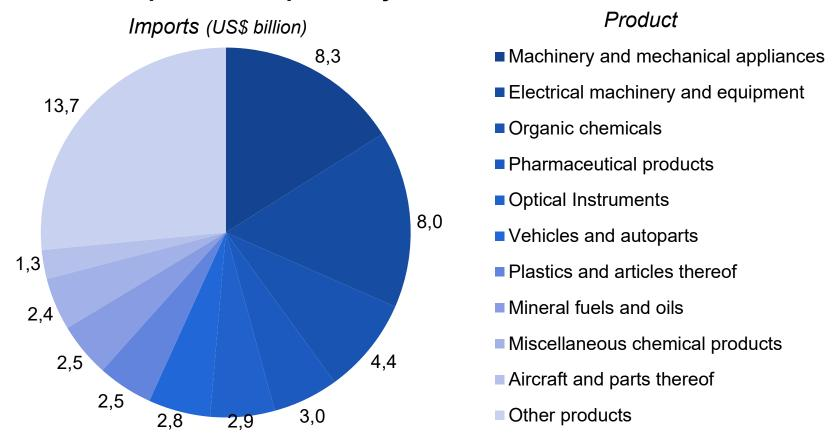
São Paulo accounts for: **25%** of **exports** from the country

Source: Ministry of Development, Industry and Foreign Trade of Brazil



São Paulo's imports profile

Main products imported by the State of São Paulo - 2016



Total of **US\$ 51.7 billion** in imports

São Paulo accounts for: **38%** of **imports** to the country

Source: Ministry of Development, Industry and Foreign Trade of Brazil



São Paulo - Leading FDI Destination

São Paulo State accounts for:

41% of FDI projects in Brazil

and

20% of the FDI projects in South America

Source: FDI Markets



São Paulo: #1 in the FDI South American States of the Future

TOP 10 – OVERALL RANKING			
Rank	State	Country	
1	São Paulo	Brazil	
2	Buenos Aires Autonomous City	Argentina	
3	Rio de Janeiro	Brazil	
4	Bogotá	Colombia	
5	Metropolitana de Santiago	Chile	
6	Antofagasta	Chile	
7	Buenos Aires Province	Argentina	
8	Paraná	Brazil	
9	Rio Grande do Sul	Brazil	
10	Lima	Peru	

2016/2017

TOP 10 – HUMAN CAPITAL AND LIFESTYLE		
Rank	State	Country
1	São Paulo	Brazil
2	Buenos Aires AC	Argentina
3	Lima	Peru
4	Pichincha	Ecuador
5	Minas Gerais	Brazil
6	Metro. de Santiago	Chile
7	Bogotá	Colombia
8	Guayas	Ecuador
9	Montevideo	Uruguay
10	Buenos Aires Prov.	Argentina

2016/2017

For two times in a row, the State of São Paulo has been named by the fDi Magazine as the number one South American State of the Future.







Our Services to Investors





Areas of Activity



Investment Outreach



Investment Projects



International and Institutional Relations



São Paulo Technological Park System



Promotion of Exports



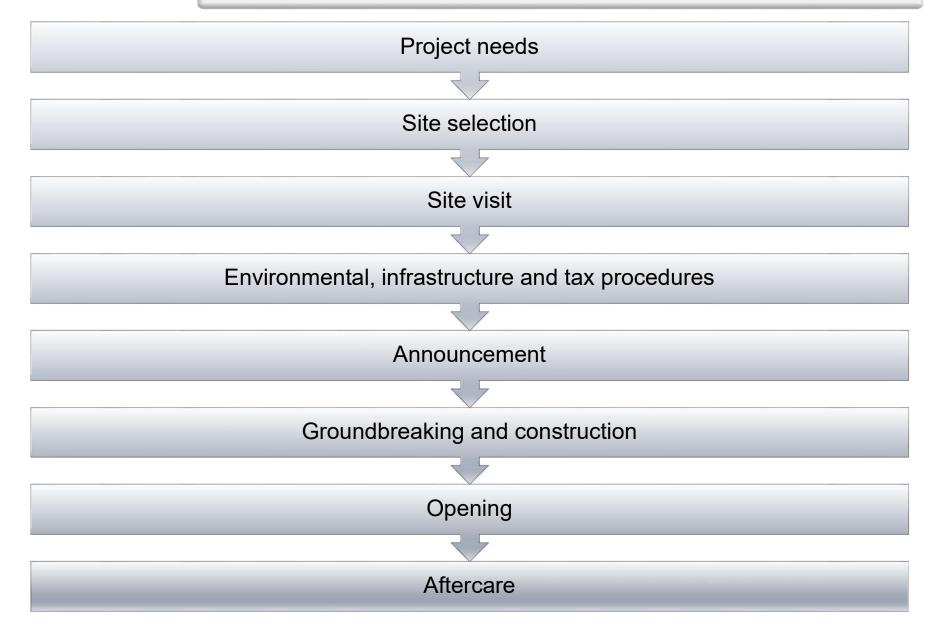
Promotion of the image of the State of Sao Paulo



Actions for the Promotion of Competitiveness



Project Stages





Our Numbers



US\$ 14.7 billion

Investments



68,772New Jobs



166

Projects































































































































































MOSB























































































































Thank You!

www.investe.sp.gov.br



